Shindaiwa® DGW300M/EASIA











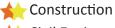


Excellent * Good



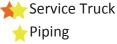


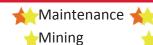
Field of Application



쓹 Civil Engineering 🤘









Excellent *



Good Standard

Welding Process

CC Mode



Standard Rod

• Cellulose Rod

Specification

W	alding	DC	Generator	(50Hz/	(60Hz)

Rated Current	260 / 280A
Duty Cycle	50%
Rated Voltage	30.4/31.2V
Current Adj. Range	30-280A / 30-300A (Eco Mode)
	35-280A / 40-300A (Auto/High)
No Load Voltage (OCV)	MAX85V
Welding Rod Capacity	Ф2.0-6.0mm

Dimensions

(L) 1200 x (w)566 x (H)768 Overall Dimensions (mm) Dry Weight (kg) 270

AC Generator

Rated Frequency	50/60 Hz
Phase Options	Single Phase
Rated Output	6.0 / 6.6kVA
Rated Voltage	200 / 220V
Power Factor	1.0
Recentacles	15A v 2

Noise Level

Lowest (@7/idle)	58dB(/	4)
------------------	--------	----

Engine



Model	Kubota Z602
Engine Type	Vertical, Water-cooled, 4 cycle diesel
Displacement	0.599 L

Rated Output (kW/min-1)	9.9/3000 (Gross)	
Fuel Tank Capacity	25 L	

Definition of the icons

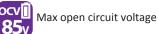


Optimizes the engine rotating speed in proportion to the output voltage



CC/ECO Welding Mode







1 connection of welding remote control



Preset welding current

DGW300M-EASIA

Control Panel



- - Serial Number
 Circuit Breaker
 - 3. Eco Drive Lamp
 - 4. Monitor Lamp
 - 5. Starter Switch
 - 6. DC Current Adjustment
 - 7. Preset Lamp
 - 8. DC Current/AC Voltage/Hour Meter Selector

shindaiwa®

- 9. Idol Control Switch
- 10. AC 220V Receptacle (1-P)
- 11. Display (Current/Voltage/Hour)
- 12. Fuel Meter
- 13. Remote Control Receptacle



- 14. AC Voltage Adjusting Dial
- 15. Voltage Reducing Device Selector Switch

Product Features

SMALL & COMPACT



The extremely compact unit offers maximized efficiency in storage and more carrying capacity on a service truck as it requires less space.

LARGE CHECK DOORS



Each engine check door on both right and left side opens widely upward and helps to increase work efficiency in visual inspection. The unit also has a front

The unit also has a fron door to facilitate the maintenance of the alternator.

ROBUST ALTERNATOR



Special varnished reliable Shindaiwa's alternator, offers robust features of protection against sand gravel, dust, and extreme hot weather condition.

ECO MODE



The engine speed optimization function enables the engine to operate at an optimal speed corresponding to the weld output, thereby reducing noise, exhaust gas emission, and saving fuel consumption.

PRESET CURRENT VOLTAGE

Desired current value can be pre-set by adjusting DC Current Adjustment Dial. The display allows you to monitor the actual current value during and even after the operation because it remain displayed for eight seconds after the operation.

VRD

VRD or voltage reduction device reduces no-load voltage when the unit does not perform welding, which minimizes electrical shock hazard